121 Tech Drive Sanford, FL 32771 (407) 322-4000 Fax: (407) 321-9700 www.hernonmfg.com

Technical Data Sheet Quantum® 135

December 2005

Page 1 of 3

# **Product Description**

**Quantum**<sup>®</sup> **135** is a single-component, cyanoacrylate instant adhesive specifically formulated for difficult to bond substrates or where low humidity causes slow curing of standard industrial grade instant adhesives.

# **Typical Applications**

- Bonds wood, leather and foamed plastic or rubber.
- Acidic surfaces such as on dichromate or freshly plated surfaces.
- Rapid bonding of a wide range of metal, plastic or elastomeric materials.

## **Product Benefits**

- Single component.
- 100% Solventless.
- Instant setting.
- Improved adhesion to difficult to bond surfaces.

# **Typical Properties (Uncured)**

Property	Value		
Chemical Type	Ethyl cyanoacrylate		
Appearance	Transparent, colorless liquid		
Viscosity @ 25°C, cP	100		
Specific gravity	1.10		
Flash point	See MSDS		

### **Typical Properties (Cured)**

Cured 24 Hours @ 22°C

**Physical Properties** 

1 11/010411 1 10/014100			
Property	Value		
Coefficient of thermal expansion, K <sup>-1</sup> , ASTM D696	80×10 <sup>-6</sup>		
Coefficient of thermal conductivity, W/(m·K), ASTM C177	0.1		
Glass Transition Temperature, °C, ASTM E 228	120		
Gap Fill, mm (in.)	0.127 (0.005)		

**Electrical Properties** 

Property		Value
Dielectric Strength, kV/mm ASTM D149		25
Dielectric Constant @ ASTM D150	100 Hz 1 kHz 10 kHz	2.75 2.75 2.75
Dissipation Factor @ ASTM D150	100 Hz 1 kHz 10 kHz	< 0.02 < 0.02 < 0.02
Volume Resistivity, Ω⋅cm ASTM D257		1×10 <sup>16</sup>
Surface Resistivity, $\Omega$ ASTM D257		1×10 <sup>16</sup>

# **Typical Curing Performance**

# **Cure Speed vs. Substrate**

The rate of cure will depend on the substrate used. The table below shows the fixture time achieved on different materials at  $22^{\circ}$ C / 50% relative humidity. Fixture time is defined as the time to develop a shear strength of 0.1 N/mm².

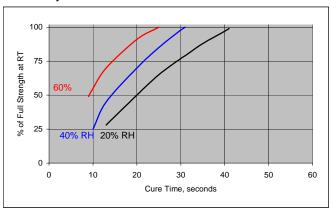
Substrate	Fixture Time (seconds)
Steel	5 to 20
Aluminum	2 to 10
Zinc Dichromate	10 to 20
Neoprene	< 5
Nitrile Rubber	< 5
ABS	2 to 10
PVC	2 to 10
Polycarbonate	10 to 40
Phenolic	2 to 10
Wood, Balsa	2 to 5
Wood, Oak	90 to 180
Chipboard	30 to 90
Fabric	2 to 20
Leather	5 to 15
Paper	1 to 10

### Cure Speed vs. Bond Gap

The rate of cure will depend on the bond line gap. Thin bond lines result in high cure speeds, increasing the bond gap will decrease the rate of cure.

### **Cure Speed vs. Humidity**

The rate of cure will depend on the ambient relative humidity. The following graph shows the tensile strength developed with time on Buna N rubber at different levels of humidity.



# Cure Speed vs. Accelerator

Where cure speed is unacceptably long due to large gaps, applying accelerator to the surface will improve cure speed. However, this can reduce ultimate strength of the bond and therefore testing is recommended to confirm effect.

# **Typical Cured Performance**

### **Shear Strength**

Cured 24 Hours @ 22°C - tested according to ISO 4587

Substrate	Shear Strength N/mm² (psi)
Steel, grit blasted	17.9 to 26.2 (2600 to 3800)
Aluminum, etched	11.0 to 19.3 (1600 to 2800)
Zinc Dichromate	4.1 to 10.3 (600 to 1500)
ABS	6.2 to 20.0 (900 to 2900)
PVC	6.2 to 20.0 (900 to 2900)
Polycarbonate	5.2 to 20.0 (750 to 2900)
Phenolic	5.2 to 15.2 (750 to 2200)
Neoprene	4.8 to 15.2 (700 to 2200)
Nitrile	4.8 to 15.2 (700 to 2200)

### **Tensile Strength**

Tested according to ISO 6922

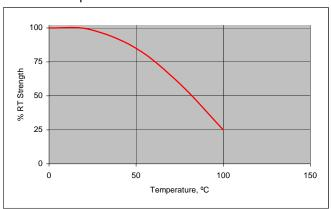
Substrate	Cure Time @ 22°C	Tensile Strength N/mm² (psi)		
Buna-N	10 seconds	≥ 6.9 (≥ 1000)		
Dana II	24 hours	4.8 to 15.2 (700 to 2200)		
Steel	24 hours	12.1 to 24.8 (1750 to 3600)		

# **Typical Environmental Resistance**

Cured for 1 week @ 22°C Shear Strength, ISO 4587 Grit blasted steel lap-shear specimens

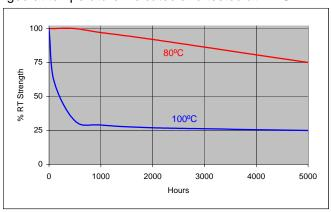
### **Hot Strength**

Tested at temperature



# **Heat Aging**

Aged at temperature indicated and tested at 22°C



#### **Chemical/Solvent Resistance**

Aged under condition indicated - Tested at 72°F (22°C).

	Temp	% of Initial Strength		
Chemical/Solvent	(°C)	100h	500h	1000h
Motor Oil	40	95	95	95
Gasoline	22	100	100	100
Ethanol	22	100	100	100
Isopropanol	22	100	100	100
Freon TA	22	100	100	100
Heat / Humidity 95% RH	40	70	50	40
Heat / Humidity 95% RH on Polycarbonate	40	100	100	100

### **General Information**

This product is not recommended for use in pure oxygen and/or oxygen rich systems and should not be selected as a sealant for chlorine or other strong oxidizing materials.

For safe handling information on this product, consult the Material Safety Data Sheet (MSDS).

#### **Directions for Use**

### **Surface Preparation**

To insure a good bond, the surface must be clean and free from rust inhibitors, mold release agents, grease, oil and other contaminants. Bond strength on painted parts may be determined by how well the paint adheres to the substrates.

# **Adhesive Application**

Optimum results with cyanoacrylate adhesives are obtained with the minimum quantity of adhesive needed to fill the joint. In general, one free-falling drop spreads over one square inch. Apply firm pressure to mated surfaces until adhesive sets.

### **Bond Durability**

Bond durability is affected by surface conditions, bond areas, service temperatures, environment and stress. Each application must be evaluated individually. Moisture and temperature resistance are dependent on the surfaces bonded.

#### **Polyolefin Bonding**

Hernon® Primers are single component materials, which dry rapidly at room temperature and make polyolefin and other low energy surfaces suitable for bonding with Hernon® cyanoacrylate adhesives. Primer may be applied by brushing, spraying or dipping. Excess primer should be avoided. When polyolefin substrates are bonded to other substrates only the polyolefin should be primed.

### **Disassembly and Cleanup**

Equipment may be cleaned by flushing with **Cleaning Solvent 11.** Excessive adhesive can be dissolved with **CA Remover 14,** nitromethane or acetone.

### Storage

Cyanoacrylate adhesives must be stored under refrigeration at a temperature of  $40^{\circ}F \pm 5^{\circ}F$  for extended shelf life. Before opening, the containers must be warmed to room temperature; otherwise, water may condense into the bottle and cause hardening of the adhesive. To prevent contamination of unused adhesive, do not return product to its original container.

### **Dispensing Equipment**

**Hernon**<sup>®</sup> offers a complete line of semi and fully automated dispensing equipment. Contact **Hernon**<sup>®</sup> **Sales** for additional information.

These suggestions and data are based on information we believe to be reliable and accurate, but no guarantee of their accuracy is made. HERNON MANUFACTURING®, INC. shall not be liable for any damage, loss or injury, direct or consequential arising out of the use or the inability to use the product. In every case, we urge and recommend that purchasers, before using any product in full scale production, make their own tests to determine whether the product is of satisfactory quality and suitability for their operations, and the user assumes all risk and liability whatsoever, in connection therewith. Hernon's Quality Management System for the design and manufacture of high performance adhesives and sealants is registered to the ISO9001:2000 Quality Standard.